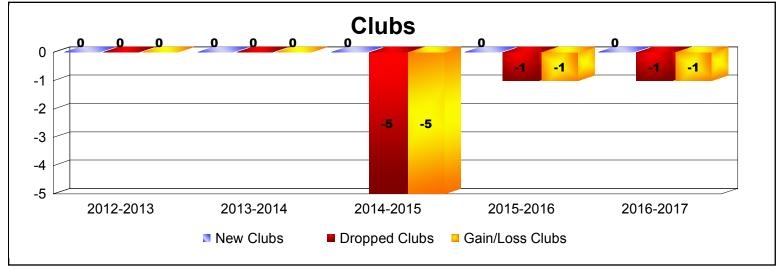
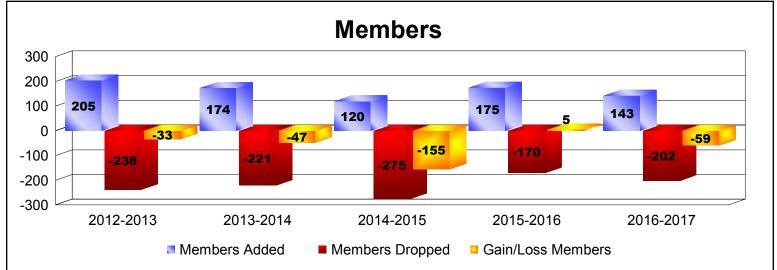
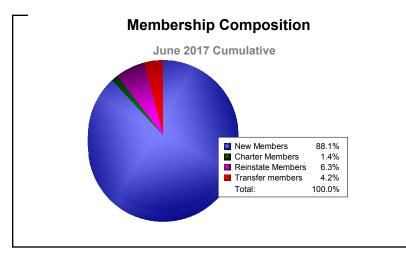
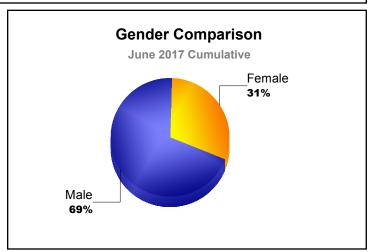
District 18 N As of June 2017 Cumulative

Year	New Clubs	Dropped Clubs	Gain/ Loss Clubs	New Members	Charter Members	Reinstate Members	Transfer Members	Total Member Added	Total Members Dropped	Gain/ Loss Members
2012-2013	0	0	0	186	0	12	7	205	-238	-33
2013-2014	0	0	0	156	2	9	7	174	-221	-47
2014-2015	0	-5	-5	114	1	3	2	120	-275	-155
2015-2016	0	-1	-1	154	3	11	7	175	-170	5
2016-2017	0	-1	-1	126	2	9	6	143	-202	-59
Average	0	-1	-1	147	2	9	6	163	-221	-58









MBR0065 Page 1 of 1 7/21/2017 12:51:32PM